





COULD: Can you change something to make the story different?

(1 hour)

Construction Project

Build a castle using Lego or recycled materials. Can you make up a story about the people who live there? Share a picture on Seesaw.













MUST: Create a castle from materials you already have in your house.

SHOULD: Add details like batttlements, a keep, drawbridge, arrow slits, turrets, towers, etc.

COULD: Make play people or puppets for your castle story.

(3 hours)





































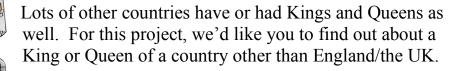








Research Project



Can you share what you've found out on Seesaw?





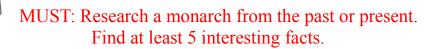












SHOULD: Illustrate or annotate your findings.

COULD: Design a fact sheet using: heading, subheading, bullet points, fact box.

(2 hours)



Using recycled materials, make a sword or shield, or both.



MUST: Draw a design for your sword and shield. Measure the length and width of your shield to make sure it will protect you. Your sword should be strong enough to withstand a battle.

SHOULD: Make your shield and sword – evaluate them for design, strength and fit for purpose.

COULD: Improve your design.

(1-2 hours)

























Recount

Have you ever been to a castle? Can you tell us about it? Could you share a photo of you at a castle on Seesaw?











MUST: Be able to recall the visit, name of the castle and a favourite memory.

SHOULD: Make notes or write a short recount of the visit.

COULD: Retell the visit, record it (either orally or in writing) and upload it to Seesaw.

(1 hour)



Use the Horrible Histories Monarchs Song which you can find at https://www.bbc.co.uk/cbbc/watch/playlisthorrible-histories-songs#playlist

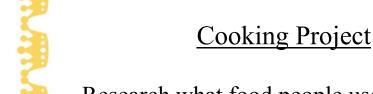


MUST: Listen to the song and try to remember the order.

SHOULD: Teach it to your family or record your performance and upload to Seesaw (or both!)

COULD: Using our Talk for Writing techniques, make up actions to help you remember.

(2 hours)



Research what food people used to eat in the times of knights and castles.

Can you make and taste the food and write a short recipe or review?

This website gives some examples of easy recipes to try:

http://www.medievalcookery.com/recipes/ indexesy.html

MUST: Find a recipe to make and taste it!

SHOULD: Write out the recipe and instructions – don't forget imperative (bossy) verbs, numbered steps, time conjunctions and illustrations.

COULD: Try more than one recipe and make your own cookery book.

(1-3 hours)















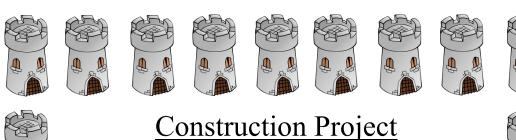












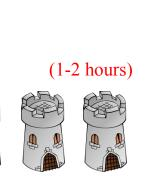
Design and build a throne for one of your toys to sit on.



MUST: Draw a design for your throne. Measure the length, width and height of your toy to make sure it will fit.

SHOULD: Make your throne – evaluate it for design, strength and fit.

COULD: Improve your design.





Knights are honest, courteous and always do the right thing. What Knightly things can you do at home?

MUST: Do at least 3 things to help around the house.

SHOULD: Remember to be polite and helpful at all times.

COULD: Dress up as a knight for the day and stay in character.

(1 hour to 1 day)







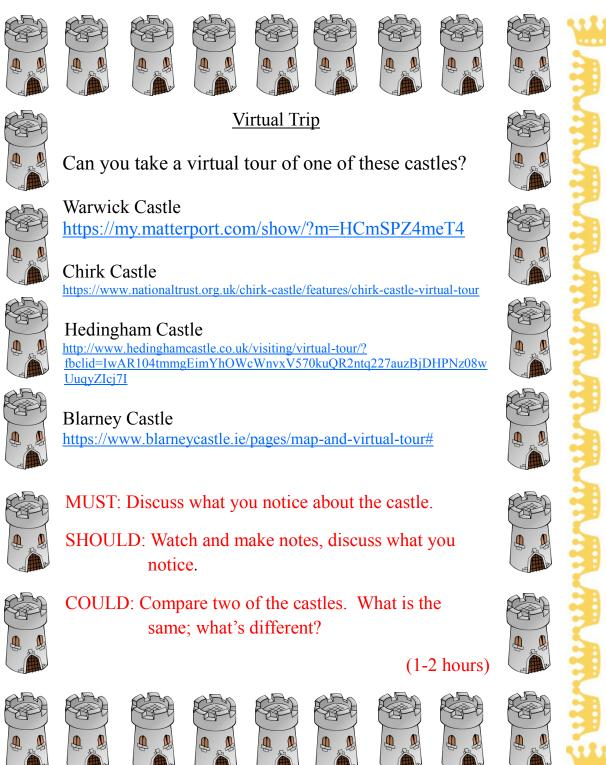












Craft Project

Make a crown and share a photo of you, a family member, a toy (or a pet) wearing it, using Seesaw.



MUST: Make a crown to fit using materials around your house.

SHOULD: Measure the length of your crown to ensure it fits correctly.

COULD: Make crowns for everyone in the house!

(30 minutes– 1 hour) (or as long as it takes to make one for everyone, or to help them make their own)